





Climate to perform













Via J.F.Kennedy, 25/27/29 Z.Ind. "Fontanelle" Capanne 56020 Montopoli Val D'Arno (PI)

T. + 39 0571 467351 **F.** +39 0571 469217

info@tftdryair.com - www.tftdryair.com

MODELS AD150-300-450-600E



Adsorption Dehumidifier











TECHNOLOGY

expulsion process), then discharging it to the outside. Furthermore, in case of necessity, the rotor AIRDRY can be washed without this altering



APPLICATIONS

SOME FEATURES

ACCESSORIES AND VERSIONS AVAILABLE

PPS - SILICA GEL (STANDARD)

PPM - MOLECULAR SIEVE (OPTION)

Possibility to customize the equipments with different accessories and kits; contact the technical department for personalized solutions.

TECHNICAL DATA AND PERFORMAN

Performance

AD

Drying capacity (*) Process fan Nominal air flow Static pressure Nominal electric power fan **Reactivation fan** Nominal air flow Static pressure Nominal electric power fan Motordrive Nominal electric power Reactivation Reactivation type Installed electric power **Electrical Characteristics** Max electric power absorbed Max electrical current absorbed Power supply Auxiliary power supply **Enviromental Noise** Total sound pressure (**) Total sound power (**) Connections Inlet Process Air Outlet Dry Air Inlet Reactivation Air Outlet Wet Air DIMENSIONS А В С Weight

* The conditions of 20°C 60% RH

** Sound pressure level calculated in free field, 10 meters from the unit, directional factor Q = 2 according to ISO 9614

Note:

Returns for different thermo-hygrometric conditions - contact TFT srl.





PPH - HYGIENIC (OPTION)

PPH - High "∆x" (OPTION)

| C | ES | | | | |
|---|------------|----------|------------------|----------|------------|
| | | 150 | 300 | 450 | 600 |
| | | | | | |
| | Kg/h | 1,54 | 2,24 | 4,51 | 6,31 |
| | | | | | |
| | m³/h | 150 | 300 | 450 | 600 |
| | Pa | 100 | 120 | 150 | 120 |
| | W | 60 | 60 | 140 | 140 |
| | | | | | |
| | m³/h | 50 | 100 | 150 | 200 |
| | Pa | 100 | 100 | 50 | 100 |
| | W | 85 | 85 | 170 | 170 |
| | | | | | |
| | W | 3,7 | 3,7 | 3,7 | 3,7 |
| | | | | | |
| | | Electric | Electric | Electric | Electric |
| | kW | 1,4 | 2,1 | 4,2 | 6 |
| | | | | | |
| | kW | 1,54 | 2,24 | 4,51 | 6,31 |
| | A | 7 | 10 | 20 | 10 |
| | Volt/Ph/Hz | 2 | 230 / 1 / 50 ±59 | | 400/3+N/50 |
| | Volt/Ph/Hz | | 230 / 1 / | ′ 50 ±5% | |
| | | | | | |
| | dB(a) | 42 | 42 | 44 | 44 |
| | dB | 70 | 70 | 72 | 72 |
| | | 425 | 450 | 460 | 200 |
| | ø mm | 125 | 160 | 160 | 200 |
| | ø mm | 100 | 160 | 160 | 200 |
| | ø mm | 100 | 125 | 125 | 160 |
| | ø mm | 80 | 100 | 100 | 125 |
| | | 225 | 415 | 570 | 570 |
| | mm | 335 | | 570 | |
| | mm | 375 | 415 | 510 | 510 |
| | mm | 420 | 500 21 | 510 | 480 55 |
| | kg | 17 | 21 | 25 | 22 |







Via J.F.Kennedy, 25/27/29 Z.Ind. "Fontanelle" Capanne 56020 Montopoli Val D'Arno (PI)

T. + 39 0571 467351 **F.** +39 0571 469217

info@tftdryair.com - www.tftdryair.com

MODELS ADS150-300E



Dehumidifiers



.))








💣 TECHNOLOGY

The system AIRDRY allows the absorption of moisture by means of a rotor made of composite material hygroscopic fiber with diameter ≥ 6 microns, therefore not inhalable from human being, on which are fixed permanently absorbent elements. Silica gel 82%, 2% acrylic surface with strength ≥ 200 kPa from every direction, pore area 600 m2/g. The rotor has a contact surface with a very large exchange surface equal to 3.000 m2/m3 of rotor, with a structure that allows a laminar regime of the flow of air to be dehumidified. This material absorbs moisture from the air that must be treated, eliminating it thanks to a stream of hot air flowing through the regeneration zone (there's not water of condensation in the expulsion process), then discharging it to the outside. Furthermore, in case of necessity, the rotor AIRDRY can be washed without this altering its characteristics.



× APPLICATIONS

The AD range of products is suitable to ensure the dehumidification even in extreme conditions (-20°C to +40°C) obtaining dew points up to -60°C tdp and where the dehumidification process must be continuous and controlled.

SOME FEATURES

Rotor Technology AIRDRY is patented. (Sweden - No 513,238) - (U.S. -No US6265030 B1)

The rotor material is certified non-flammable

Report Intertek Testing Service INC. In Accordance with ASTM E84-97th: Flame spread index = 0; Smoke index = 0)

The Series-AIRDRY is equipped with electric regeneration with electric heaters PTC (Positive Temperature Cut out) that

allow use even safer by preventing the machine from overheating. Filters and Regeneration Process classification (EN779: 2002) G3 – average 89.8% gravimetric efficiency

Paneling standard AluZink [®] pre-painted with isolament thermal and acoustic 25 mm, AISI 304 version (option)

Electrical panel completely isolated, IP54 protection - with cooling fans. Digital display air temperature regeneration - Providing housing digital humidistat with probe% RH

by channel and / or setting range 10 to 90% - 0 to 100% (option) Plug fans for maximum efficiency and reduced maintenance

ACCESSORIES AND VERSIONS AVAIL

PPS - SILICA GEL (STANDARD)

PPM - MOLECULAR SIEVE (OPTION)

Possibility to customize the equipments with different accessories and kits; contact the technical department for personalized solutions.

TECHNICAL DATA AND PERFORMAN

ADS

Performance Drying capacity (*) Process fan Nominal air flow process Static pressure Nominal electric power fan Nominal air flow reactivation Static pressure Motordrive Nominal electric power Reactivation Reactivation type Installed electric power **Electrical Characteristics** Max electric power absorbed Max electrical current absorbed Power supply Auxiliary power supply **Enviromental Noise** Total sound pressure (**) Total sound power (**) Connections Inlet Air Outlet Dry Air Outlet Wet Air DIMENSIONS А В С Weight

* The conditions of 20°C 60% RH

** Sound pressure level calculated in free field, 10 meters from the unit, directional factor Q = 2 according to ISO 9614

Note:

Returns for different thermo-hygrometric conditions - contact TFT srl.

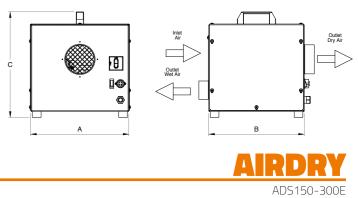
| Λ | D | | C. |
|---|---|---|----|
| 4 | D | L | с. |
| - | _ | _ | _ |



PPH - HYGIENIC (OPTION)

PPH – High " $\Delta\!\!\!\!\!\Delta x''$ (option)

| VCES | 5 | | |
|------|------------|----------|----------|
| | | 150 | 300 |
| | | | |
| | Kg/h | 0,57 | 1,1 |
| | U | | |
| | m³/h | 150 | 300 |
| | Pa | 100 | 150 |
| | W | 52 | 102 |
| | m³/h | 50 | 100 |
| | Pa | 100 | 150 |
| | | | |
| | W | 3,7 | 3,7 |
| | | | |
| | | Electric | Electric |
| | kW | 0,7 | 1,4 |
| | | | |
| | kW | 0,76 | 1,51 |
| | А | 4 | 7 |
| | Volt/Ph/Hz | 230 / 1 | / 50 ±5% |
| | Volt/Ph/Hz | 230 / 1 | / 50 ±5% |
| | | | |
| | dB(a) | 42 | 42 |
| | dB | 70 | 70 |
| | | | |
| | mm | 130x130 | 130x130 |
| | ø mm | 100 | 160 |
| | ø mm | 63 | 80 |
| | | 2/5 | / 2- |
| | mm | 345 | 425 |
| | mm | 330 | 380 |



365

12

mm

kg

445

16







Via J.F.Kennedy, 25/27/29 Z.Ind. "Fontanelle" Capanne 56020 Montopoli Val D'Arno (PI)

T. + 39 0571 467351 **F.** +39 0571 469217

info@tftdryair.com - www.tftdryair.com

MODELS AD400-620-800E .

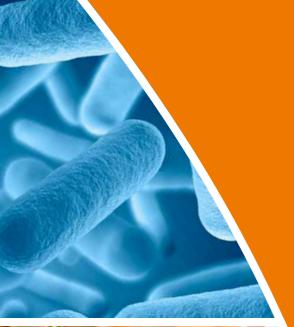
• •



Adsorption Dehumidifier











TECHNOLOGY

rotor has a contact surface with a very large **exchange surface equal** densation in the expulsion process), **then discharging it to the outside**. Furthermore, in case of necessity, **the rotor AIRDRY can be washed** without this altering its characteristics.



APPLICATIONS

SOME FEATURES

Rotor Technology AIRDRY is patented. (Sweden - No 513,238) - (U.S. -No US6265030 B1)

(Report Intertek Testing Service INC. In Accordance with ASTM E84-97th: Flame spread index = 0; Smoke index = 0)

The Series-AIRDRY is equipped with electric regeneration with electric

acoustic 25 mm, **AISI 304** version (option) Electrical panel completely isolated, IP54 protection - with cooling fans. Digital display air temperature regeneration - Providing housing digital humidistat with probe% RH

by channel and / or setting range 10 to 90% - 0 to 100% (option) **Plug fans** for maximum efficiency and reduced maintenance

ACCESSORIES AND VERSIONS AVAILABLE

PPS - SILICA GEL (STANDARD)

PPM - MOLECULAR SIEVE (OPTION)

· Heat Recovery Systems capable of recovering up to 70% of the heat generated by the machine to re-enter the cycle of operation. Possibility to customize the equipments with different accessories and kits; contact the technical department for personalized solutions. Pre-cooling and post-cooling treatments available as option just in version AD800E.

TECHNICAL DATA AND PERFORMAN

AD Performance Drying capacity (*) Process fan Nominal air flow Static pressure Nominal electric power fan **Reactivation fan** Nominal air flow Static pressure Nominal electric power fan Motordrive Nominal electric power Reactivation Reactivation type Installed electric power Temperature increase **Electrical Characteristics** Max electric power absorbed Max electrical current absorbed Power supply Auxiliary power supply **Enviromental Noise** Total sound pressure (**) Total sound power (**) DIMENSIONS А В С Weight

The conditions of 20°C 60% RH *

** Sound pressure level calculated in free field, 10 meters from the unit, directional factor Q = 2 according to ISO 9614

Note:

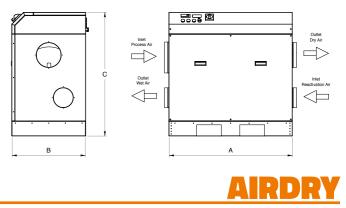
Returns for different thermo-hygrometric conditions - contact TFT srl.



PPH - HYGIENIC (OPTION)

PPH - High "∆x" (OPTION)

| C | ES | | | |
|---|------------|----------|-----------------|----------|
| | | 400 | 620 | 800 |
| | | | | |
| | Kg/h | 3,2 | 4,2 | 4,9 |
| | | | | |
| | m³/h | 400 | 620 | 800 |
| | Pa | 250 | 250 | 200 |
| | W | 170 | 170 | 170 |
| | | | | |
| | m³/h | 140 | 200 | 250 |
| | Pa | 180 | 150 | 120 |
| | W | 85 | 85 | 85 |
| | | | | |
| | W | 11 | 11 | 11 |
| | | | | |
| | | Electric | Electric | Electric |
| | KW | 4,2 | 5,6 | 6,6 |
| | °C | 100 | 100 | 100 |
| | | | | |
| | KW | 4,46 | 5,86 | 6,86 |
| | А | 7 | 9 | 11 |
| | Volt/Ph/Hz | | 400/3/50±5% | |
| | Volt/Ph/Hz | | 24 / 1 / 50 ±5% | |
| | | | | |
| | dB(a) | 58 | 60 | 65 |
| | dB | 86 | 88 | 93 |
| | | | | |
| | mm | 1000 | 1000 | 1000 |
| | mm | 600 | 600 | 600 |
| | mm | 1000 | 1000 | 1000 |
| | kg | 145 | 145 | 145 |



AD400-620-800







Via J.F.Kennedy, 25/27/29 Z.Ind. "Fontanelle" Capanne 56020 Montopoli Val D'Arno (PI)

T. + 39 0571 467351 **F.** +39 0571 469217

info@tftdryair.com - www.tftdryair.com

MODELS AD1000-1500-2000 2500-2900-3400



Adsorption Dehumidifier

Tecce 4

Tece 4









O TECHNOLOGY

expulsion process), then discharging it to the outside. Furthermore, in case of necessity, the rotor AIRDRY can be washed without this altering



APPLICATIONS

SOME FEATURES

ACCESSORIES AND VERSIONS AVAILABLE

PPS - SILICA GEL (STANDARD)

PPM - MOLECULAR SIEVE (OPTION)

· Heat Recovery Systems capable of recovering up to 70% of the heat generated by the machine to re-enter the cycle of operation. Possibility to customize the equipments with different accessories and kits; contact the technical department for personalized solutions. Pre-cooling and post-cooling treatments available as option.

TECHNICAL DATA AND PERFORMANCES

| AD | | 1000 | 1500 | 2000 | 2500 | 2900 | 3400 |
|---------------------------------|------------|------------|------------|------------|------------|------------|------------|
| Performance | | | | | | | |
| Drying capacity (*) | Kg/h | 9,0 | 12,5 | 16,0 | 19,1 | 23,2 | 26,4 |
| Process Fan | | | | | | | |
| Nominal air flow | m³/h | 1000 | 1500 | 2000 | 2500 | 2900 | 3400 |
| Static pressure | Pa | 250 | 250 | 250 | 250 | 300 | 300 |
| Nominal electric power fan | KW | 0,32 | 0,57 | 0,9 | 1,4 | 1,52 | 1,52 |
| Reactivation Fan | | | | | | | |
| Nominal air flow | m³/h | 350 | 500 | 680 | 820 | 925 | 1130 |
| Static pressure | Pa | 200 | 200 | 200 | 200 | 300 | 350 |
| Nominal electric power fan | KW | 0,16 | 0,32 | 0,57 | 0,57 | 0,57 | 0,9 |
| Motordrive | | | | | | | |
| Nominal electric power | W | 11 | 11 | 11 | 11 | 11 | 11 |
| Reactivation | | | | | | | |
| Reactivation type | | Electrical | Electrical | Electrical | Electrical | Electrical | Electrical |
| Installed electric power | KW | 13,5 | 18,0 | 22,5 | 27,0 | 30,6 | 35,7 |
| Temperature increase | °C | 100 | 100 | 100 | 100 | 100 | 100 |
| Reactivation type | | Steam | Steam | Steam | Steam | Steam | Steam |
| Power delivered | KW | 12,0 | 17,2 | 23,2 | 28,2 | 31,9 | 39 |
| Temperature increase | °C | 100 | 100 | 100 | 100 | 100 | 100 |
| Steam consumption at 6 Bar(a) | Kg/h | 18 | 25 | 35 | 42 | 50 | 61 |
| Electrical Characteristics | | | | | | | |
| Max electric power absorbed | KW | 14,0 | 18,9 | 24,0 | 29,0 | 32,7 | 38,2 |
| Max electrical current absorbed | А | 22 | 29 | 37 | 45 | 50 | 59 |
| Power supply | Volt/Ph/Hz | | | 400/3/ | / 50 ±5% | | |
| Auxiliary power supply | Volt/Ph/Hz | | | 24/1/ | 50 ±5% | | |
| Environmental Noise | | | | | | | |
| Total sound pressure (**) | dB(a) | 64 | 64 | 66 | 66 | 68 | 68 |
| Total sound power (**) | dB | 92 | 92 | 94 | 94 | 96 | 96 |
| DIMENSIONS | | | | | | | |
| A | mm | 1220 | 1220 | 1220 | 1220 | 1320 | 1320 |
| В | mm | 800 | 800 | 800 | 800 | 1000 | 1000 |
| С | mm | 1250 | 1250 | 1250 | 1250 | 1350 | 1350 |
| Weight | kg | 205 | 210 | 215 | 220 | 255 | 260 |

The conditions of 20°C 60% RH

** Sound pressure level calculated in free field, 10 meters from the unit, directional factor Q = 2 according to ISO 9614

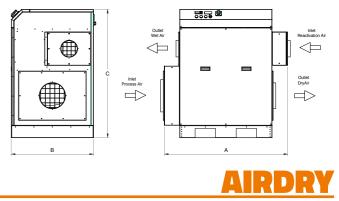
Note:

Returns for different thermo-hygrometric conditions - contact TFT.



PPH - HYGIENIC (OPTION)

PPH - High "∆x" (OPTION)





Via J.F.Kennedy, 25/27/29 Z.Ind. "Fontanelle" Capanne 56020 Montopoli Val D'Arno (PI)

T. + 39 0571 467351 **F.** +39 0571 469217

info@tftdryair.com - www.tftdryair.com

MODELS AD3000-3500-4000-5000



Dehumidifiers











TECHNOLOGY

densation in the expulsion process), then discharging it to the outside. Furthermore, in case of necessity, the rotor AIRDRY can be washed without this altering its characteristics.



APPLICATIONS

SOME FEATURES

ACCESSORIES AND VERSIONS AVAILABLE

PPS - SILICA GEL (STANDARD)

PPM - MOLECULAR SIEVE (OPTION)

- Heat Recovery Systems capable of recovering up to 70% of the heat generated by the machine to re-enter the cycle of operation.
- Reactivation: Electrical. Steam or mixed
- Pre-cooling and post-cooling treatments available as option.

TECHNICAL DATA AND PERFORMAN

| AD | | 3000 | 3500 | 4000 | 5000 |
|---------------------------------|------------|------------|------------|------------|----------|
| Performance | | | | | |
| Drying capacity (*) | Kg/h | 25,2 | 28,6 | 32,3 | 37,4 |
| Process Fan | | | | | |
| Nominal air flow | m³/h | 3000 | 3500 | 4000 | 5000 |
| Static pressure | Pa | 350 | 350 | 350 | 350 |
| Nominal electric power fan | KW | 1,1 | 1,1 | 2,2 | 2,2 |
| Reactivation Fan | | | | | |
| Nominal air flow | m³/h | 1000 | 1150 | 1350 | 1600 |
| Static pressure | Pa | 350 | 350 | 350 | 350 |
| Nominal electric power fan | KW | 0,75 | 0,75 | 0,75 | 1,1 |
| Motordrive | | | | | |
| Nominal electric power | W | 11 | 11 | 11 | 11 |
| Reactivation | | | | | |
| Reactivation type | | Electrical | Electrical | Electrical | Electric |
| Installed electric power | KW | 30,6 | 35,7 | 45,9 | 51 |
| Temperature increase | °C | 100 | 100 | 100 | 100 |
| Reactivation type | | Steam | Steam | Steam | Steam |
| Power delivered | KW | 34,4 | 39,7 | 46,5 | 55,3 |
| Temperature increase | °C | 100 | 100 | 100 | 100 |
| Steam consumption at 6 Bar(a) | Kg/h | 51 | 59 | 69 | 81 |
| Electrical Characteristics | | | | | |
| Max electric power absorbed | KW | 32,5 | 37,6 | 48,9 | 54,3 |
| Max electrical current absorbed | А | 50 | 58 | 75 | 83 |
| Power supply | Volt/Ph/Hz | | 400/3/ | / 50 ±5% | |
| Auxiliary power supply | Volt/Ph/Hz | | 24/1/ | 50 ±5% | |
| Environmental Noise | | | | | |
| Total sound pressure (**) | dB(a) | 68 | 68 | 70 | 72 |
| Total sound power (**) | dB | 96 | 96 | 98 | 100 |
| DIMENSIONS | | | | | |
| A | mm | 1870 | 1870 | 1870 | 1870 |
| В | mm | 1100 | 1100 | 1100 | 1100 |
| C | mm | 1500 | 1500 | 1500 | 1500 |
| Weight | kg | 460 | 470 | 480 | 510 |

(*) The conditions of 20°C 60% RH

(**) Sound pressure level calculated in free field, 10 meters from the unit, directional factor Q = 2 according to ISO 9614 Note:

Returns for different thermo-hygrometric conditions - contact TFT.

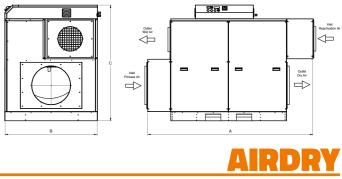


PPH - HYGIENIC (OPTION)

PPH - High "∆x" (option)

Possibility to customize the equipments with different accessories and kits; contact the technical department for personalized solutions.

| _ | - | ~ | |
|---|---|---|--|
| _ | E | 5 | |
| | | - | |



AD3000-3500-4000-5000







Via J.F.Kennedy, 25/27/29 Z.Ind. "Fontanelle" Capanne 56020 Montopoli Val D'Arno (PI)

T. + 39 0571 467351 **F.** +39 0571 469217

info@tftdryair.com - www.tftdryair.com

MODELS AD7000-9000-11000

13000-19000-25000



Dehumidifiers





O TECHNOLOGY

rotor has a contact surface with a very large **exchange surface equal to** hot air flowing through the regeneration zone (there's not water of con-densation in the expulsion process), **then discharging it to the outside**. Furthermore, in case of necessity, **the rotor AIRDRY can be washed** without this altering its characteristics.



APPLICATIONS

to -60°C tdp and where the dehumidification process must be continu-ous and controlled.

SOME FEATURES

Rotor Technology AIRDRY is patented. (Sweden - No 513,238) - (U.S. -No US6265030 B1)

(Report Intertek Testing Service INC. In Accordance with ASTM E84-97th: Flame spread index = 0; Smoke index = 0)

The **Series-AIRDRY** is equipped with electric regeneration with electric

acoustic 25 mm, **AISI 304** version (option) Electrical panel completely isolated, IP54 protection - with cooling fans. Digital display air temperature regeneration - Providing housing digital humidistat with probe% RH

by channel and / or setting range 10 to 90% - 0 to 100% (option) **Plug fans** for maximum efficiency and reduced maintenance

ACCESSORIES AND VERSIONS AVAILABLE

PPS - SILICA GEL (STANDARD)

PPM - MOLECULAR SIEVE (OPTION)

Heat Recovery Systems capable of recovering up to 70% of the heat generated by the machine to re-enter the cycle of operation

- Reactivation: electrical, steam, hot water or mixed
- Pre-cooling and post-cooling treatments available as option
- Possibility to customize the equipments with different accessories and kits; contact the technical department for personalized solutions.

TECHNICAL DATA AND PERFORMANCES


| AD | | 7000 | 9000 | 11000 | 13000 | 19000 | 25000 |
|---------------------------------|------------|------------|------------|------------|------------|------------|------------|
| Performance | | | | | | | |
| Drying capacity (*) | Kg/h | 53,4 | 65,4 | 82,6 | 93,0 | 131,3 | 160,8 |
| Process Fan | 0 | , | | - 1- | | - 1- | , . |
| Nominal air flow | m³/h | 7000 | 9000 | 11000 | 13000 | 19000 | 25000 |
| Static pressure | Pa | 400 | 400 | 400 | 400 | 400 | 400 |
| Nominal electric power fan | KW | 4 | 5,5 | 7,5 | 7,5 | 11 | 15 |
| Reactivation Fan | | | | | | | |
| Nominal air flow | m³/h | 2300 | 3000 | 3670 | 4300 | 6330 | 8330 |
| Static pressure | Pa | 400 | 400 | 400 | 400 | 400 | 400 |
| Nominal electric power fan | KW | 2,2 | 3 | 3 | 3 | 4 | 5,5 |
| Motordrive | | | | | | | |
| Nominal electric power | W | 11 | 11 | 11 | 11 | 11 | 11 |
| Reactivation | | | | | | | |
| Reactivation type | | Electrical | Electrical | Electrical | Electrical | Electrical | Electrical |
| Installed electric power | KW | 76,5 | 98,6 | 125,4 | 138,6 | 178,2 | 257,4 |
| Temperature increase | °C | 100 | 100 | 100 | 100 | 100 | 100 |
| Reactivation type | | Steam | Steam | Steam | Steam | Steam | Steam |
| Power delivered | KW | 78,9 | 102,7 | 126,3 | 147,5 | 188,9 | 272,4 |
| Temperature increase | °C | 100 | 100 | 100 | 100 | 100 | 100 |
| Steam consumption at 6 Bar(a) | Kg/h | 118 | 153 | 186 | 219 | 279 | 402 |
| Electrical Characteristics | | | | | | | |
| Max electric power absorbed | KW | 82,7 | 107,1 | 135,9 | 149,1 | 193,2 | 277,9 |
| Max electrical current absorbed | А | 126 | 163 | 207 | 227 | 294 | 423 |
| Power supply | Volt/Ph/Hz | | | 400/3/ | ′ 50 ±5% | | |
| Auxiliary power supply | Volt/Ph/Hz | | | 24/1/ | 50 ±5% | | |
| Environmental Noise | | | | | | | |
| Total sound pressure (**) | dB(a) | 71 | 72 | 74 | 74 | 76 | 76 |
| Total sound power (**) | dB | 99 | 100 | 102 | 102 | 104 | 104 |
| DIMENSIONS | | | | | | | |
| А | mm | 2170 | 2170 | 2870 | 2870 | 3650 | 3650 |
| В | mm | 1255 | 1255 | 1500 | 1500 | 1860 | 1860 |
| C | mm | 1680 | 1680 | 1800 | 1800 | 2105 | 2105 |
| Weight | kg | 680 | 700 | 1350 | 1390 | 1980 | 2150 |

(*) The conditions of 20°C 60% RH

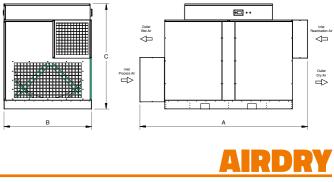
(**) Sound pressure level calculated in free field, 10 meters from the unit, directional factor Q = 2 according to ISO 9614 Note:

Returns for different thermo-hygrometric conditions - contact TFT.





PPH - High "∆x" (option)







Via J.F.Kennedy, 25/27/29 Z.Ind. "Fontanelle" Capanne 56020 Montopoli Val D'Arno (PI)

T. + 39 0571 467351 **F.** +39 0571 469217

info@tftdryair.com - www.tftdryair.com

MODELS ADP2500-3500-5000 6500-8000-9500













O TECHNOLOGY

densation in the expulsion process), then discharging it to the outside. Furthermore, in case of necessity, the rotor AIRDRY can be washed without this altering its characteristics.



APPLICATIONS

SOME FEATURES

ACCESSORIES AND VERSIONS AVAILABLE

PPS - SILICA GEL (STANDARD)

PPM - MOLECULAR SIEVE (OPTION)

Heat Recovery Systems capable of recovering up to 70% of the heat generated by the machine to re-enter the cycle of operation

- Reactivation: electrical, steam, hot water or mixed
- Pre-cooling and post-cooling treatments available as option
- Possibility to customize the equipments with different accessories and kits; contact the technical department for personalized solutions.

TECHNICAL DATA AND PERFORMANCES

| Performance Nom Nom <th< th=""><th></th><th></th><th></th><th></th><th></th><th></th><th></th><th></th></th<> | | | | | | | | |
|---|---------------------------------|------------|------------|------------|------------|------------|------------|------------|
| Drying capacity (*) Kg/h 18,6 31,3 43,6 57,4 67,3 78,2 Process Fan m³/h 2000 3500 5000 6500 8000 9500 Nominal electric power fan KW 1,1 1,5 2,2 4 5,5 7,5 Reactivation Fan KW 1,1 1,5 2,2 4 5,5 7,5 Reactivation Fan m³/h 700 1200 1700 2200 2600 3100 Static pressure Pa 450 | AD | | 2000 | 3500 | 5000 | 6500 | 8000 | 9500 |
| Process Fan Image of the second | Performance | | | | | | | |
| Nominal air flowm'/h200035005000650080009500Static pressurePa450450450450450450450Nominal electric power fanKW1,11,52,245,57,5Reactivation Fanm³/h70012001700220026003100Static pressurePa450450450450450450Nominal electric power fanKW0,750,751,11,51,52,2MotordriveFa450450450450450450Nominal electric power fanKW0,750,751,11,51,52,2MotordriveFaFa111 | Drying capacity (*) | Kg/h | 18,6 | 31,3 | 43,6 | 57,4 | 67,3 | 78,2 |
| Static pressure Pa 450 450 450 450 450 450 450 Nominal electric power fan KW 1,1 1,5 2,2 4 5,5 7,5 Reactivation Fan m³/h 700 1200 1700 2200 2600 3100 Static pressure Ma 450 | Process Fan | | | | | | | |
| Nominal electric power fan Num Num </td <td>Nominal air flow</td> <td>m³/h</td> <td>2000</td> <td>3500</td> <td>5000</td> <td>6500</td> <td>8000</td> <td>9500</td> | Nominal air flow | m³/h | 2000 | 3500 | 5000 | 6500 | 8000 | 9500 |
| Reactivation Fanin< | Static pressure | Pa | 450 | 450 | 450 | 450 | 450 | 450 |
| Nominal air flowm³/h70012001700220026003100Static pressurePa450450450450450450450Nominal electric power fanKW0,750,751,11,51,52,2MotordriveW11111111,51,52,2Reactivation fypeW11111111111111Reactivation typeKW25,539,656,172,685,899Temperature increase°C100100100100100100100Reactivation typeKW24,241,458,675,589,7106,5Power deliveredKW24,241,458,675,589,7106,5Temperature increase°C100100100100100100Reactivation typeKW24,241,458,675,589,7106,5Temperature increase°C100100100100100100Steam onsumption at 6 Bar(a)KW27,441,959,478,192,8108,7Max electric power absorbedA426491119142166Power supplyVolt/Ph/Hz | Nominal electric power fan | KW | 1,1 | 1,5 | 2,2 | 4 | 5,5 | 7,5 |
| Static pressurePa450450450450450450Nominal electric power fanKW0,750,751,11,51,52,2MotordriveW11111111111111Ractivation typeW11111111111111Ractivation typeFeletricalElectricalElectricalElectricalElectricalElectricalElectricalElectricalInstalled electric powerKW25,539,656,170,685,899Temperature increase°C100100100100100Reactivation typeSteamSteamSteamSteamSteam51,8Power deliveredKW24,241,458,675,589,7106,5Temperature increase°C100100100100100100Steam consumption at 6 Bar(a)Kg/h366186111133158Electrical CharacteristicsFF59,478,192,8108,7Max electric power absorbedA426491119142166Power supplyVolt/Ph/HzFT114115116Autiliary power supplyVolt/Ph/HzF24/1/1/1/1119142166Total sound pressure (**)dB(a)606465666970 <tr <td="">Total sound pressure (**)dB<</tr> | Reactivation Fan | | | | | | | |
| | | | | | | | | |
| Nominal electric power fanKW0,750,751,11,51,52,2MotordriveW1111111111111111ReactivationW111111111111111111Reactivation typeImage of the sectivation typeKW25,539,656,172,685,899Temperature increase°C100100100100100100100100Reactivation typeKW25,539,656,172,685,899Temperature increase°C100100100100100100100Reactivation typeKW24,241,458,675,589,716,5Temperature increase°C100100100100100100100Reactivation typeKg/h366186111133158Temperature increase°C100100100100100100Steam consumption at 6 Bar(a)Kg/h366186111133158Electrical current absorbedKW27,441,959,478,192,8108,7Max electrical current absorbedKW27,441,959,478,192,8108,7Max electrical current absorbedKW27,441,959,478,192,8108,7Chrian power supplyVolt/Ph/Hz< | Nominal air flow | m³/h | 700 | 1200 | 1700 | 2200 | 2600 | 3100 |
| MotordriveImage: state of the st | Static pressure | Pa | 450 | 450 | 450 | 450 | 450 | 450 |
| Nominal electric powerW11111111111111ReactivationCElectricalSteamS | Nominal electric power fan | KW | 0,75 | 0,75 | 1,1 | 1,5 | 1,5 | 2,2 |
| ReactivationImage: status index | Motordrive | | | | | | | |
| Reactivation type Image: Field of the sector o | Nominal electric power | W | 11 | 11 | 11 | 11 | 11 | 11 |
| NormKW25,539,656,172,685,899Temperature increase°C100100100100100100100Reactivation type·SteamSteamSteamSteamSteamSteamSteamSteamPower deliveredKW24,241,458,675,589,7106,5Temperature increase°C100100100100100100Steam consumption at 6 Bar(a)Kg/h366186111133158Electrical Characteristics········Max electric power absorbedKW27,441,959,478,192,8108,7Max electrical current absorbedKW27,441,959,478,192,8108,7Power supplyVolt/Ph/Hz·······Power supplyVolt/Ph/Hz·······Total sound pressure (**)dB(a)60646566697070Total sound power (**)dB88929394979818101810181018101810 | Reactivation | | | | | | | |
| Temperature increase °C 100 100 100 100 100 100 Reactivation type Steam | Reactivation type | | Electrical | Electrical | Electrical | Electrical | Electrical | Electrical |
| Reactivation type No. No. No. No. No. No. Reactivation type KW Steam | Installed electric power | KW | 25,5 | 39,6 | 56,1 | 72,6 | 85,8 | 99 |
| Power delivered KW 24,2 41,4 58,6 75,5 89,7 106,5 Temperature increase °C 100 100 100 100 100 100 Steam consumption at 6 Bar(a) Kg/h 36 61 86 111 133 158 Electrical Characteristics Free | Temperature increase | °C | 100 | 100 | 100 | 100 | 100 | 100 |
| Temperature increase °C 100 100 100 100 100 100 Steam consumption at 6 Bar(a) Kg/h 36 61 86 111 133 158 Electrical Characteristics 158 Max electric power absorbed KW 27,4 41,9 59,4 78,1 92,8 108,7 Max electrical current absorbed A 42 64 91 119 142 166 Power supply Volt/Ph/Hz 24 / 1 / 50 ±5% 166 Furironmental Noise | Reactivation type | | Steam | Steam | Steam | Steam | Steam | Steam |
| Steam consumption at 6 Bar(a) Kg/h 36 61 86 111 133 158 Electrical Characteristics Kg/h 36 61 86 111 133 158 Max electric power absorbed KW 27,4 41,9 59,4 78,1 92,8 108,7 Max electrical current absorbed A 42 64 91 119 142 166 Power supply Volt/Ph/Hz C X00/J 3/50±5% X00/J 3/50±5% X00/J 3/50±5% X00/J 3/50±5% Environmental Noise Volt/Ph/Hz C X00/J 3/50±5% X00/J 3/50±5% X00/J 3/50±5% X00/J 3/50±5% Total sound pressure (**) dB(a) 60 64 65 66 69 70 Max electricition pressure (**) dB 88 92 93 94 97 98 DIMENSIONS Imm 1610 1710 1810 1810 1810 | Power delivered | KW | 24,2 | 41,4 | 58,6 | 75,5 | 89,7 | 106,5 |
| Electrical Characteristics Image: Constraint of the constraint | Temperature increase | °C | 100 | 100 | 100 | 100 | 100 | 100 |
| Max electric power absorbed KW 27,4 41,9 59,4 78,1 92,8 108,7 Max electrical current absorbed A 42 64 91 119 142 166 Power supply Volt/Ph/Hz | Steam consumption at 6 Bar(a) | Kg/h | 36 | 61 | 86 | 111 | 133 | 158 |
| Max electrical current absorbed A 42 64 91 119 142 166 Power supply Volt/Ph/Hz | Electrical Characteristics | | | | | | | |
| Power supply Volt/Ph/Hz 400 / 3 / 50 ± 5% Auxiliary power supply Volt/Ph/Hz 24 / 1 / 50 ± 5% Environmental Noise C 24 / 1 / 50 ± 5% Total sound pressure (**) dB(a) 60 64 65 66 69 70 Total sound power (**) dB 88 92 93 94 97 98 DIMENSIONS C C C C C C C A mm 1610 1710 1810 1810 1810 | Max electric power absorbed | KW | 27,4 | 41,9 | 59,4 | 78,1 | 92,8 | 108,7 |
| Auxiliary power supply Volt/Ph/Hz Z4/1/50±5% Environmental Noise Image: March of the state | Max electrical current absorbed | А | 42 | 64 | 91 | 119 | 142 | 166 |
| Environmental Noise Image: Marcine State Image: Mar | Power supply | Volt/Ph/Hz | | | 400/3/ | / 50 ±5% | | |
| Total sound pressure (**) dB(a) 60 64 65 66 69 70 Total sound power (**) dB 88 92 93 94 97 98 DIMENSIONS A mm 1610 1710 1710 1810 1810 1810 | Auxiliary power supply | Volt/Ph/Hz | | | 24/1/ | 50 ±5% | | |
| Total sound power (**) dB 88 92 93 94 97 98 DIMENSIONS C C C C C A mm 1610 1710 1710 1810 1810 1810 | Environmental Noise | | | | | | | |
| DIMENSIONS Imm | Total sound pressure (**) | dB(a) | 60 | 64 | 65 | 66 | 69 | 70 |
| A mm 1610 1710 1710 1810 1810 1810 | Total sound power (**) | dB | 88 | 92 | 93 | 94 | 97 | 98 |
| | DIMENSIONS | | | | | | | |
| B mm 1000 1100 1100 1200 1200 1200 | A | mm | 1610 | 1710 | 1710 | 1810 | 1810 | 1810 |
| | В | mm | 1000 | 1100 | 1100 | 1200 | 1200 | 1200 |
| C mm 1875 1975 1975 2075 2075 2075 | С | mm | 1875 | 1975 | 1975 | 2075 | 2075 | 2075 |
| Weight kg 490 550 590 690 710 730 | Weight | kg | 490 | 550 | 590 | 690 | 710 | 730 |

(*) The conditions of 20°C 60% RH

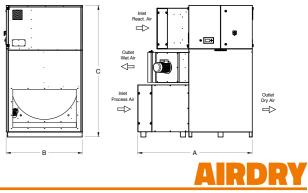
(**) Sound pressure level calculated in free field, 10 meters from the unit, directional factor Q = 2 according to ISO 9614 Note:

Returns for different thermo-hygrometric conditions - contact TFT.





PPH - High "∆x" (option)







OFFICIAL DEALER/PARTNER







TFT Dry Air Solutions TECNOFRIGO TUSCANY s.r.l.

Via J.F.Kennedy, 25/27/29 Z.Ind. "Fontanelle" Capanne 56020 Montopoli Val D'Arno (PI) - Italy

T. + 39 0571 467351 **F.** +39 0571 469217 **E.** info@tftdryair.com

www.tftdryair.com



